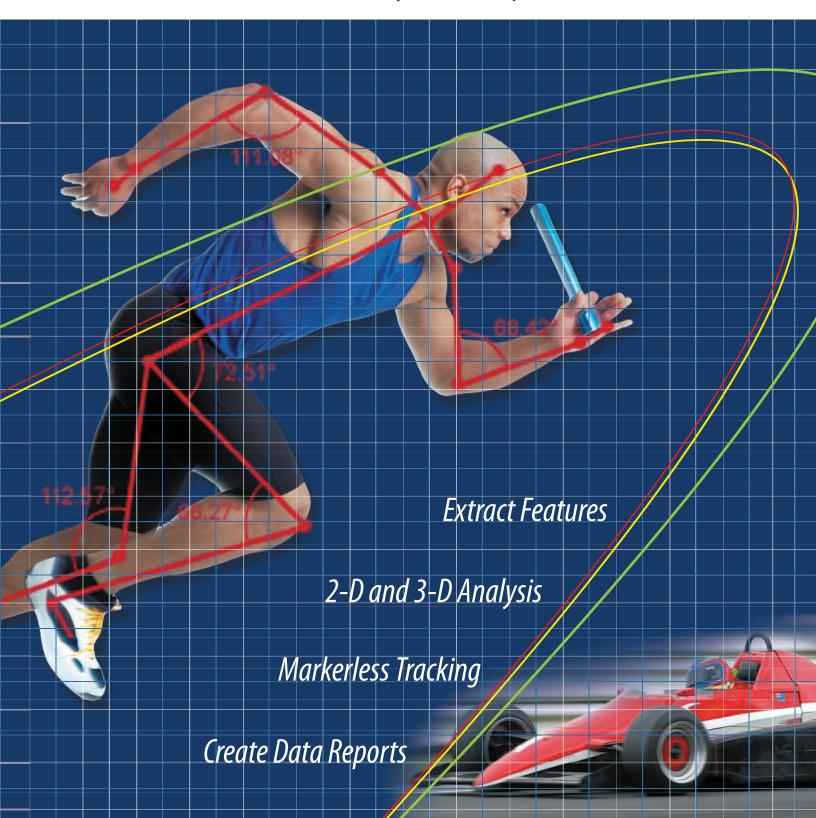


Extract, Analyze, and Report Motion from Video



## Extract



ProAnalyst provides motion analysis tools that can be applied to any video or image sequence, regardless of content or acquisition method. With ProAnalyst, any digital video camera becomes a measurement instrument.

### Revolutionary Motion Analysis Software

Most motion analysis applications are geared towards a specific industry or application. ProAnalyst breaks that mold by providing a series of video processing and motion analysis tools that can be applied to any video or image sequence, regardless of content or acquisition method. Analysis results can be instantly graphed, reviewed, compared to external data, and exported to a variety of output formats for reporting or presentation purposes.

#### **Unlimited Applications**

Used by engineers at NASA, Lockheed Martin, and Boeing, ProAnalyst is proven in the most demanding analytical applications. Leading research universities use ProAnalyst for physiological analysis from the cellular level to biomechanical level. ProAnalyst's comprehensive capabilities are also used in product development, testing, and manufacturing. With ProAnalyst, any digital video can yield quantitative data for any application.

## **ProAnalyst**



## **Flexibility**

Compatibility with multiple file types

- Import digital video acquired with any camera. Supported formats include: AVI, AVI2.0 CIN, WMV, ASF, MOV, MPG.
- Work with sequences of still images. Supported formats include BMP, JPG, TIFF.




#### Image processing tools

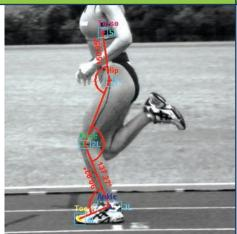
- Apply any of ProAnalyst's 50+ image controls and filters to correct or enhance your video.
- Combine filters to create customized image processing routines.

#### Scene Calibration

- Easily set the scale, origin, and coordinate system in your video.
- Compensate for front-to-back distortions using multiple plane calibrations.
- Use perspective calibration for videos filmed with non-perpendicular camera angles.

# Analyze





Used by engineers at NASA,

Lockheed Martin, and Boeing,

ProAnalyst is proven in the

most demanding analytical

applications.

### **Computational & Analytical Power**

#### **Automated Tracking**

The fundamental strength of ProAnalyst is its ability to extract features from video sequences and to track those features throughout the sequence. The advanced algorithms in ProAnalyst enable users to track features without having to use special markers, such as ping-pong balls or stickers, in the experimental setup. After the user selects a feature in the initial video frame, the Automatic Tracking tools find and track that feature in all subsequent frames, providing real-time data and measurements.

#### 1-D feature tracking

• Detect and track intensity changes (e.g. physical features, edges) along a line.

#### 2-D feature tracking

- Track features without having to use optical markers in your experimental setups.
- View real-time annotations of distance and angle, and measurements of position and velocity.

#### **Multi-Dimensional Data Analysis**

In addition to standard data versus time graphing, ProAnalyst offers 2- and 3-axis graphing, allowing the user to compare data from different video sources simultaneously. A data import feature also enables synchronization of external sensor data with video analysis data. All of these results can be exported to Excel, DIAdem, or MATLAB. ProAnalyst even generates PowerPoint presentations, printer-friendly reports, and HTML web pages to bring your project to completion.

#### Data Manipulation

- Combine motion analysis data from video with data from external sensors and gauges.
- Apply FFTs and data filters, including Low Pass, High Pass, Scale, Difference, and Integral.


### Why use motion analysis?

Researchers, engineers, and technicians have come to rely on video cameras as non-invasive testing devices. In industrial, scientific, clinical, and academic environments, video cameras provide a method of evaluating motion and performance from a distance, without interference from sensors.

When the goal of motion capture is quantitative results, not just images, motion analysis software is the perfect complement to high speed, infrared, and scientific cameras. Motion analysis of video provides time-dependent, numerical data on any movement-based activity, from the microscopic level to large-scale events.

Motion analysis software converts a video camera from an imaging device to an advanced scientific instrument. Using ProAnalyst, anyone can maximize the capabilities of today's imaging technology.

# Report



ProAnalyst enables the user to track features without having to use special markers, such as ping-pong balls, in the experimental setup. The Automatic Tracking tools find and track natural features in each video frame.

### **Optional Toolkits**

ProAnalyst Professional and ProAnalyst 3-D Professional editions allow the addition of toolkit modules for further functionality. Toolkits are collections of tracking and analysis tools, often geared towards specific applications.

#### **Stabilization Toolkit**

Remove unwanted jitter and vibration from a video.

#### Particle Counting, Sizing, and Flow Toolkit

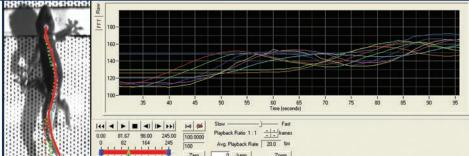
Count fragments or parts in a flow environment. Classify particles by size, shape, eccentricity or axial orientation.

#### **Contour Tracing Toolkit**

Trace irregular shapes (blobs) and compute their size, area, perimeter, center of gravity, and more.

#### **Biological Cell Tracking Toolkit**

Track cell motion through veins and arteries in microscopic images. Compute cellular proximity to vascular walls, flow direction, and more.



### **Efficiency**

#### **Enlightening Visualizations**

ProAnalyst includes a Video Timeline, which displays video frames and data along a time axis. This feature provides an overview of a complete event and makes it easy to jump to specific moments within a sequence. ProAnalyst also has layered display capabilities, enabling users to overlay multiple videos, annotations, drawings, measurements, analysis results, and more.

#### **Timesaving File and Project Management**

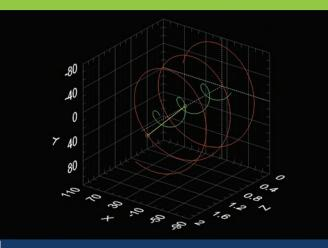
- Group and organize multiple videos, images, calibration files, and analysis results using the project-based interface.
- Apply groups of settings and calibration files from one project to another.
- Browse and preview video files with the Video Explorer.
- Easily locate and sort files in the Workspace View panel.

#### **Presentations and reports**

- Export data, analysis results, notes, and video clips to an HTML web page, a multi-slide Microsoft PowerPoint presentation, or directly to a printer.
- Share ProAnalyst files and data with others using the free ProAnalyst Viewer.

## **ProAnalyst**.

## 3-D Analysis



ProAnalyst 3-D Professional Edition creates 3-D representations and analyzes 3-D motion using images recorded by two video cameras. View and analyze your event from any angle and gain a new perspective on your data.

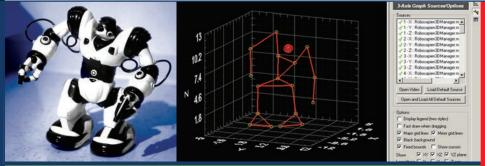
### **ProAnalyst 3-D Professional Edition**

ProAnalyst 3-D Professional Edition brings the advanced motion analysis capabilities of ProAnalyst to another level. The 3-D Manager streamlines the process of creating 3-D representations from 2-D images acquired from two cameras. Simply drag and drop two calibration images in the 3-D Manager window and let ProAnalyst automatically determine the positions of the cameras. Then, add analyzed videos and allow ProAnalyst to calculate where your tracked objects are in 3-dimensional space. Finally, export your data to a fully customizable 3-axis plot and save a new video showing your analyzed event from any angle.

#### **Integration with MiDAS**


Add the camera control and video/data synchronization capabilities of Xcitex MiDAS to ProAnalyst to comprise a complete 3-D motion capture and analysis package. The 3-D Capture Assistant in MiDAS helps you set up your cameras, acquire calibration images and capture your event. This video and data is transferred to the 3-D Manager in ProAnalyst, where it is ready for calibration and analysis. The combined powers of MiDAS and ProAnalyst make 3-D motion analysis simple and efficient.

## ProAnalyst.



#### **Easy Calibration**

For 3-D analysis, calibration is required to compute the precise location of the video cameras relative to the scene. Once a complex, time consuming, and mathematically involved process, 3-D scene calibration is practically foolproof with ProAnalyst. Simply take a snapshot of a calibration fixture from each camera, which can be placed at any distance or angle to the scene. Calibration fixtures, purchased from Xcitex or user-constructed, are based on geometric patterns. Now calibration is the easiest part of 3-D analysis.



© 2006 Xcitex, Inc. All rights reserved. Specifications and feature descriptions are subject to change without notice. Disclaimer of Endorsement: Representations of or reference to any specific commercial products, processes, or services, or the use of any trade, firm, or corporation name is for the information and convenience of the public, and does not constitute or imply third party endorsement of Xcitex products.

## **Editions**

ProAnalyst is available in many editions, each tailored towards specific industries and applications. To learn more about each ProAnalyst edition, visit www.xcitex.com.

#### **Professional Edition**

The industry standard, ProAnalyst Professional Edition includes all the best analysis features and engines for auto-tracking objects in 1-D and 2-D, data reduction and report generation. Ideal for product engineering, applied science, biological research and automotive component analysis. Optional toolkits add particle tracking, contour tracing, and image stabilization.



#### 3-D Professional Edition

The ultimately flexible motion analysis software package, the 3-D Professional Edition includes all the features of the Professional Edition, plus the innovative and simple-to-use 3-D Manager. Analyze events captured by multiple cameras to reconstruct and display motion in 3-D with high precision and accuracy. Ideal for biomechanics and sports performance analysis, product engineering and crash test analysis.



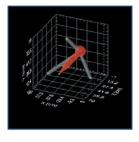
#### **Lite Edition**

Ideal for users who want quick calculations of velocity and distance, ProAnalyst Lite Edition utilizes the same great extraction and tracking engines of the Professional Edition. Includes simplified X-T graphing, report generation and image filtering options. Auto-track up to 32 features and export the track results to Excel or Matlab or other package.



#### **3-D Flight Path Edition**

Using two fixed camera views, analyze and reconstruct the 3-D motion of projectiles and bullets accurately over a short travel distance, including pitch, yaw, relative position and deviation from a desired flight line. Ideal for ballistics engineers and military range environments.



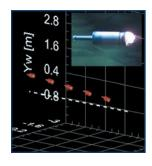
#### **TrackOne Edition**

This low-cost starter package allows one feature auto-tracking or the ability to manually track 32 features. Quickly export to Excel or Matlab for further analysis and graphing.



#### **3-D Flight Tracker Edition**

Using two cameras and two flight trackers, measure and reconstruct 3-D motion of projectiles and rockets over a long distance, including pitch, roll and yaw relative to a flight line or muzzle. Measures motion of multiple objects including sabot and ordnance separations over 100 meters or more using high-speed cameras.





**Xcitex, Inc.** 25 First Street, Suite 105 Cambridge, MA 02141 USA

**Tel:** 617-225-0080 **Fax:** 617-225-2529 **E-mail:** sales@xcitex.com

Contact Us

For more information or to locate a dealer near you, please visit us online at http://www.xcitex.com.